

S.M.P.S

LED Converter

Water Proof Converter

60W1 Series

60W single output with constant voltage circuit

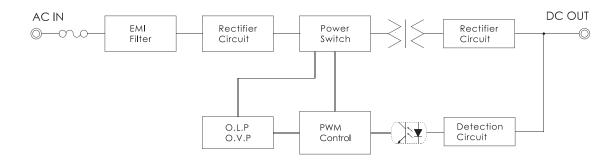


- Constant voltage design(C.V. mode)
- AC Input voltage 90 132V
- Protections:
 Overload/Over voltage /Short circuit/
 Over temperature
- IP68 design for outdoor installations
- 100% full load burn-in test
- Suitable for LED lighting and moving sign applications
- Plastic Case
- Class 2 power unit
- Safety standards : UL879
- EMC standards : FCC Part 15 classB
- 2years warranty

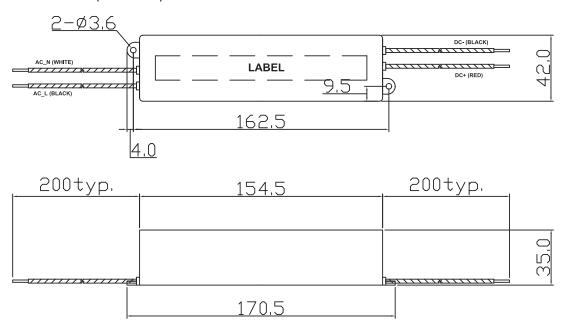
IP68 	F	M/M/	SELV LPS	c Flu us
--------------	---	------	----------	-----------------

ITEM		IOP60\$12W1		
INPUT	VOLTAGE RANGE	AC90~132V		
	FREQUENCY RANGE	47~63Hz		
	EFFICIENCY(typ.)	80%		
	AC CURRENT(typ.)	1A/100VAC		
	INRUSH CURRENT(typ.)	COLD START 30A/100VAC		
	LEAKAGE CURRENT	-		
ОИТРИТ	DC VOLTAGE	12V		
	RATED CURRENT	5A(3.75A@50°C)		
	RATED POWER	60W		
	RIPPLE&NOISE(max.) Note2	170mVp-p		
	VOLTAGE ADJ. RANGE	±5%		
	VOLTAGE TOLERANCE Note3	±3%		
	LINE REGULATION Note4	±1%		
	LOAD REGULATION Note5	±2%		
	SETUP,RISE TIME(max.)	3000ms,100ms/100VAC at full load		
	HOLD UP TIME(typ.)	10ms/100VAC at full load		
PROTEC -TION	SHORT CIRCUIT	Hiccup mode ; recovers automatically after fault condition is removed		
	OVERLOAD	Over 110% of rating; recovers automatically after fault condition is removed		
	OVER VOLTAGE	115~140% of rating		
ISOLA -TION	WITHSTAND VOLTAGE	I/P-O/P:AC3KV		
	ISOLATION RESISTANCE	I/P-O/P:DC500V 100Mohms(At room temp. & humid.)		
ENVIRON -MENT	WORKING TEMP.&HUMID.	-40~+50℃ (Refer to "DERATING CURVE"),20~95%RH		
	STORAGE TEMP.&HUMID.	-40~+75°C,10~95%RH		
	VIBRATION	10~500Hz, 2G 10min./1cycle, period for 60min. each along X, Y, Z axes		
OTHERS	DIMENSION/WEIGHT	170.5*42*35mm(L*W*H)/0.35kg		
NOTE	 All parameters not specially mentioned are measured at 220Vac input, rated load and 25℃ of ambient temperature. Ripple & noise are measured at 20MHz of bandwidth by using a 12" twisted pare-wire terminated with 0.1 uF & 47uF parallel capacitor. Tolerance: includes set up tolrance, line regulation and load regulation. Line regulation is measured from low line to high line at rated load. Load regulation is measured from low 0% to 100% rated load. 			

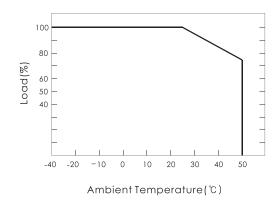
■ BLOCK DIAGRAM



■ DIMENSIONS (unit:mm)



■ DERATING CURVE



■ STATIC CHARACTERISTICS

